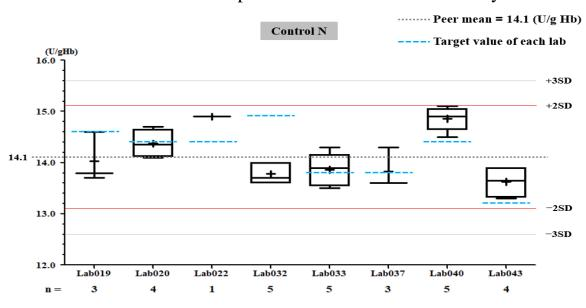
Summary Report of IQC program for G6PD Quantitative Test - Medicon Group - March 2023 -

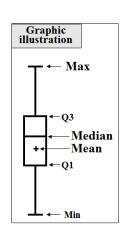
I. The statistic results of all laboratories in this month

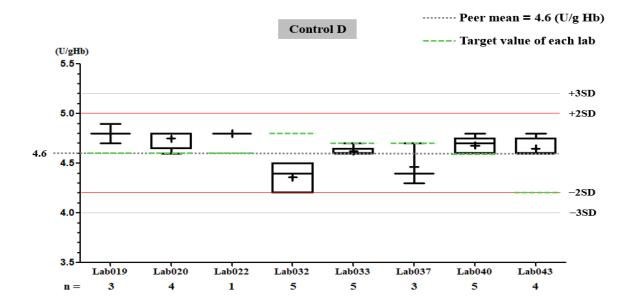
G6PD	Control N (Lot No.:BJ0922N)	Control D (Lot No.: BJ0922D)
Labs	8	8
Received results number (n)	30	30
Median	14.0 (U/g Hb)	4.6 (U/g Hb)
Mean	14.1 (U/g Hb)	4.6 (U/g Hb)
SD	0.5	0.2
CV	3.5%	4.3%
Range of G6PD Range of Hb	13.3 ~ 15.1 (U/g Hb) 2.1 ~ 2.8 (g/dL)	$4.2 \sim 4.9 \text{ (U/g Hb)}$ $1.9 \sim 2.4 \text{ (g/dL)}$

^{*}The statistic results are calculated from all labs reported in this month

II. The distribution of G6PD reported for each lab in this survey









^{**} G6PD Method = Medicon reagent kit, 37°C