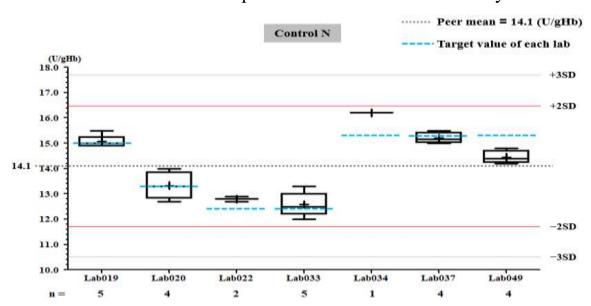
## Summary Report of IQC program for G6PD Quantitative Test - Medicon Group - July 2020 -

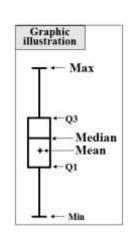
## I. The statistic results of all laboratories in this month

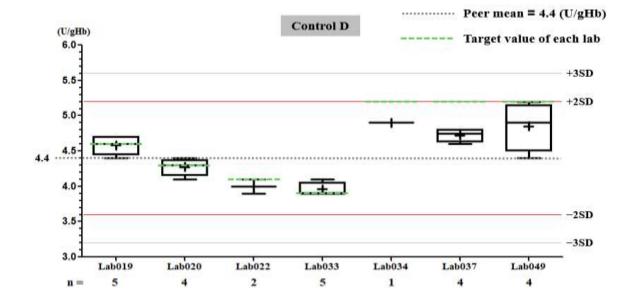
G6PD	Control N (Lot No.:AH1220N)	Control D (Lot No.:AH1220D)
Labs	7	7
Received results number (n)	25	25
Median	14.4 (U/gHb)	4.4 (U/gHb)
Mean	14.1 (U/gHb)	4.4 (U/gHb)
SD	1.2	0.4
CV	8.5%	9.1%
Range of G6PD Range of Hb	$12.0 \sim 16.2 \text{ (U/gHb)}$ $1.9 \sim 2.4 \text{ (g/dL)}$	$3.9. \sim 5.2 \text{ (U/gHb)}$ $2.0 \sim 2.5 \text{ (g/dL)}$

<sup>\*</sup>The statistic results are calculated from all labs reported in this month

## II. The distribution of G6PD reported for each lab in this survey









<sup>\*\*</sup> G6PD Method = Medicon reagent kit, 37°C