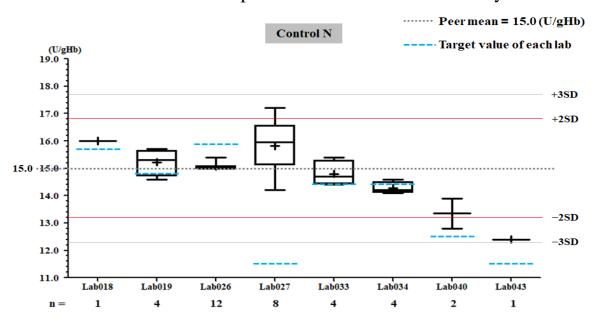
Summary Report of IQC program for G6PD Quantitative Test - Medicon Group - June 2018 -

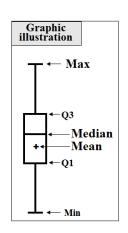
I. The statistic results of all laboratories in this month

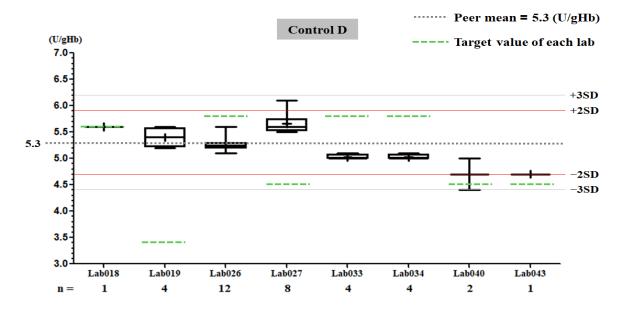
G6PD	Control N (Lot No.:AE0909N)	Control D (Lot No.:AE0909D)
Labs	8	8
Received results number (n)	36	36
Median	15.0 (U/gHb)	5.3 (U/gHb)
Mean	15.0 (U/gHb)	5.3 (U/gHb)
SD	0.9	0.3
CV	6.0%	5.7%
Range of G6PD	$12.4 \sim 17.2 \; (U/gHb)$	$4.4 \sim 6.1 \; (U/gHb)$
Range of Hb	$1.4 \sim 2.4 (g/dL)$	$1.7 \sim 2.4 \text{ (g/dL)}$

^{*}The statistic results are calculated from all labs reported in this month

II. The distribution of G6PD reported for each lab in this survey









^{**} G6PD Method = Medicon reagent kit, 37°C