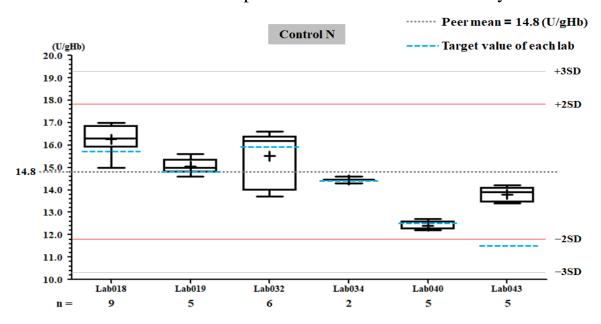
Summary Report of IQC program for G6PD Quantitative Test - Medicon Group - March 2018 -

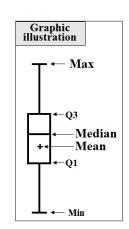
I. The statistic results of all laboratories in this month

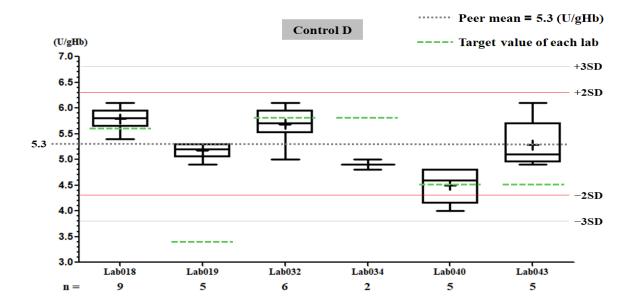
G6PD	Control N (Lot No.:AE0909N)	Control D (Lot No.:AE0909D)
Labs	6	6
Received results number (n)	32	32
Median	15.0 (U/gHb)	5.3 (U/gHb)
Mean	14.8 (U/gHb)	5.3 (U/gHb)
SD	1.5	0.5
CV	10.1%	9.4%
Range of G6PD	$12.2 \sim 17.0 (\text{U/gHb})$	$4.0 \sim 6.1 \; (U/gHb)$
Range of Hb	$1.0 \sim 2.7 (g/dL)$	$1.9 \sim 2.6 (g/dL)$

^{*}The statistic results are calculated from all labs reported in this month

II. The distribution of G6PD reported for each lab in this survey









^{**} G6PD Method = Medicon reagent kit, 37°C