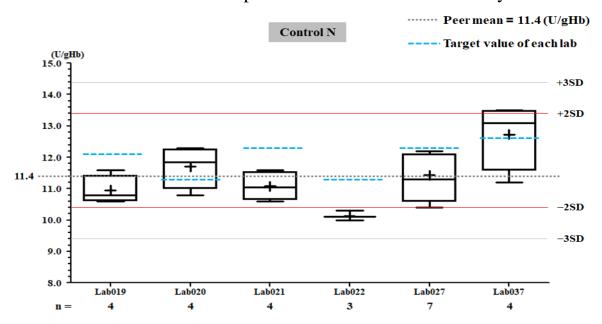
Summary Report of IQC program for G6PD Quantitative Test - AMP Group - July 2017 -

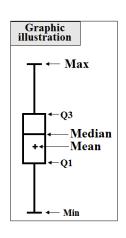
I. The statistic results of all laboratories in this month

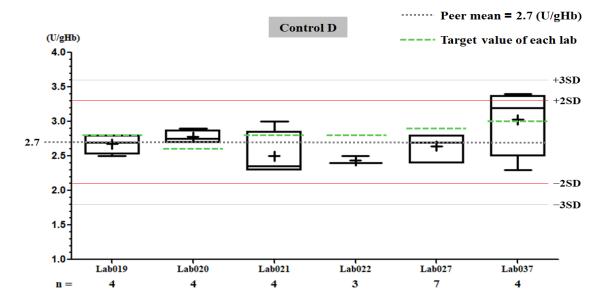
G6PD	Control N (Lot No.:AC1203N)	Control D (Lot No.:AC1203D)
Labs	6	6
Received results number (n)	26	26
Median	11.3 (U/gHb)	2.7 (U/gHb)
Mean	11.4 (U/gHb)	2.7 (U/gHb)
SD	1.0	0.3
CV	8.8%	11.1%
Range of G6PD Range of Hb	$10.0 \sim 13.5 \text{ (U/gHb)}$ $2.2 \sim 2.6 \text{ (g/dL)}$	2.3 ~ 3.4 (U/gHb) 2.7 ~ 3.3 (g/dL)

^{*}The statistic results are calculated from all labs reported in this month

II. The distribution of G6PD reported for each lab in this survey









^{**} G6PD Method = AMP reagent kit, 37°C