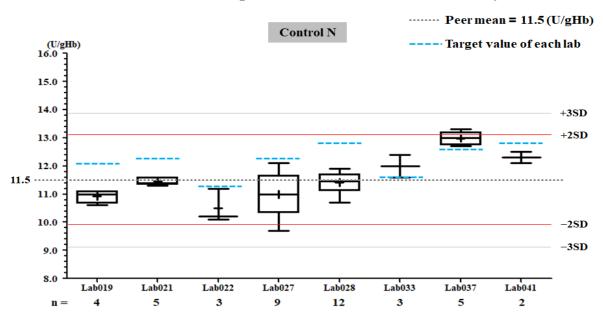
Summary Report of IQC program for G6PD Quantitative Test - AMP Group - June 2017 -

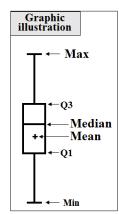
I. The statistic results of all laboratories in this month

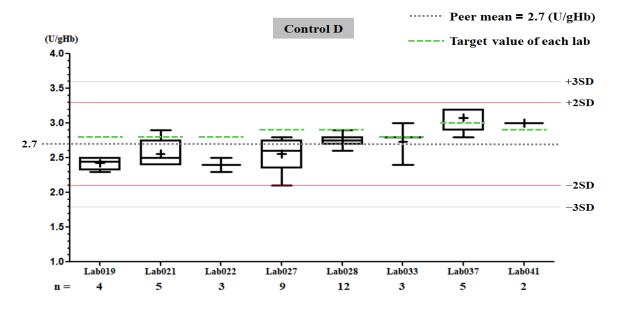
G6PD	Control N	Control D
	(Lot No.:AC1203N)	(Lot No.:AC1203D)
Labs	8	8
Received results number (n)	43	43
Median	11.5 (U/gHb)	2.7 (U/gHb)
Mean	11.5 (U/gHb)	2.7 (U/gHb)
SD	0.8	0.3
CV	7.0%	11.1%
Range of G6PD	$9.7 \sim 13.3 (\text{U/gHb})$	$2.1 \sim 3.2 (\text{U/gHb})$
Range of Hb	$1.8 \sim 2.8 (g/dL)$	$1.6 \sim 3.3 (g/dL)$

^{*}The statistic results are calculated from all labs reported in this month

II. The distribution of G6PD reported for each lab in this survey









^{**} G6PD Method = AMP reagent kit, 37°C