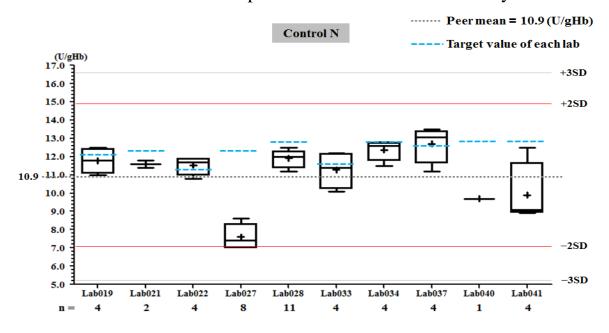
Summary Report of IQC program for G6PD Quantitative Test - AMP Group - April 2017 -

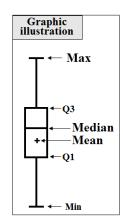
I. The statistic results of all laboratories in this month

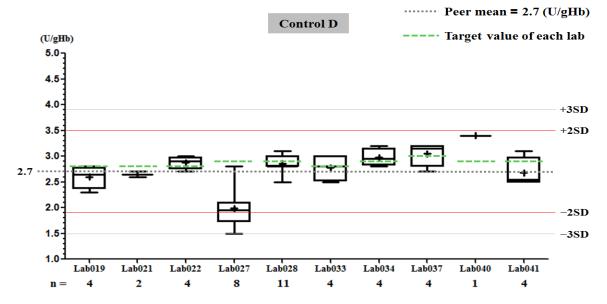
G6PD	Control N (Lot No.:AC1203N)	Control D (Lot No.:AC1203D)
Labs	10	10
Received results number (n)	46	46
Median	11.5 (U/gHb)	2.8 (U/gHb)
Mean	10.9 (U/gHb)	2.7 (U/gHb)
SD	1.9	0.4
CV	17.4%	14.8%
Range of G6PD	$7.0 \sim 13.5 \; (U/gHb)$	$1.5 \sim 3.4 (\text{U/gHb})$
Range of Hb	$2.0 \sim 3.8 (g/dL)$	$1.9 \sim 4.5 \; (g/dL)$

^{*}The statistic results are calculated from all labs reported in this month

II. The distribution of G6PD reported for each lab in this survey









^{**} G6PD Method = AMP reagent kit, 37°C