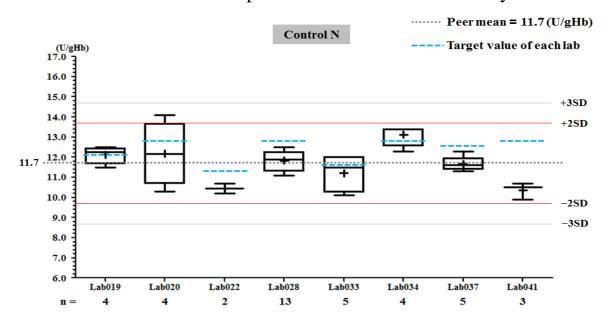
## Summary Report of IQC program for G6PD Quantitative Test - AMP Group - March 2017 -

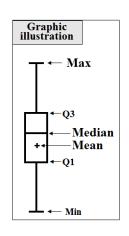
## I. The statistic results of all laboratories in this month

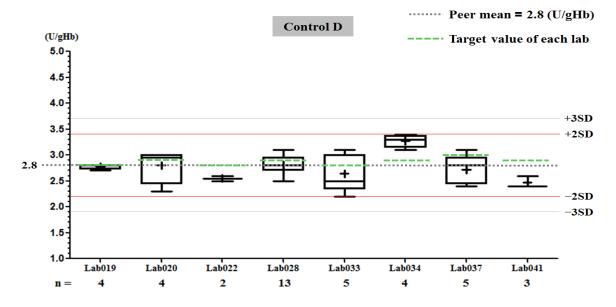
G6PD	Control N	Control D
	(Lot No.:AC1203N)	(Lot No.:AC1203D)
Labs	8	8
Received results number (n)	40	40
Median	11.9 (U/gHb)	2.8 (U/gHb)
Mean	11.7 (U/gHb)	2.8 (U/gHb)
SD	1.0	0.3
CV	8.5%	10.7%
Range of G6PD	$9.9 \sim 14.1 \; (U/gHb)$	$2.2 \sim 3.4 \; (U/gHb)$
Range of Hb	$2.0 \sim 2.9  (g/dL)$	$2.3 \sim 3.6  (g/dL)$

<sup>\*</sup>The statistic results are calculated from all labs reported in this month

## II. The distribution of G6PD reported for each lab in this survey









<sup>\*\*</sup> G6PD Method = AMP reagent kit, 37°C