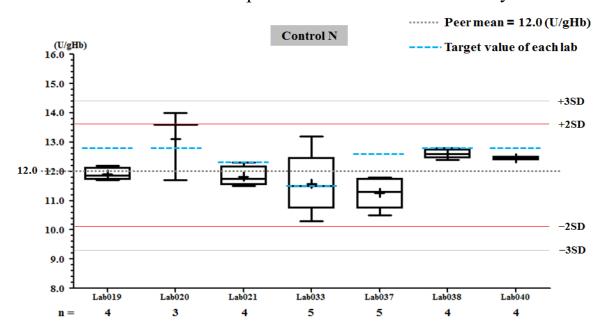
Summary Report of IQC program for G6PD Quantitative Test - AMP Group - December 2016 -

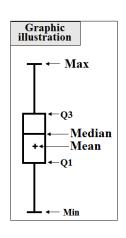
I. The statistic results of all laboratories in this month

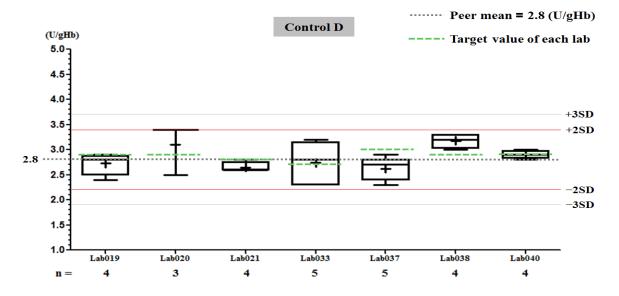
G6PD	Control N (Lot No.:AC1203N)	Control D (Lot No.:AC1203D)
Labs	7	7
Received results number (n)	29	29
Median	11.8 (U/gHb)	2.8 (U/gHb)
Mean	12.0 (U/gHb)	2.8 (U/gHb)
SD	0.8	0.3
CV	6.7%	10.7%
Range of G6PD	$10.3 \sim 14.0 \; (U/gHb)$	$2.3 \sim 3.4 \; (U/gHb)$
Range of Hb	$2.1 \sim 2.8 \; (g/dL)$	$2.7 \sim 3.6 \text{ (g/dL)}$

^{*}The statistic results are calculated from all labs reported in this month

II. The distribution of G6PD reported for each lab in this survey









^{**} G6PD Method = AMP reagent kit, 37°C