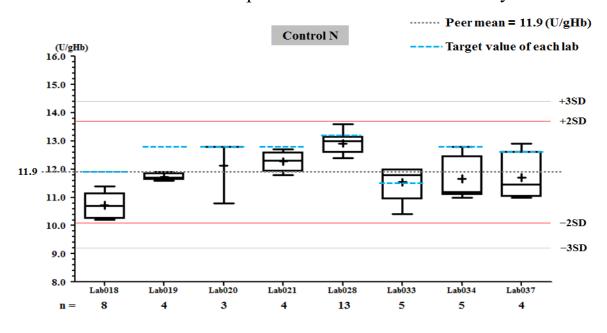
Summary Report of IQC program for G6PD Quantitative Test - AMP Group - October 2016 -

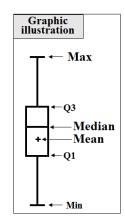
I. The statistic results of all laboratories in this month

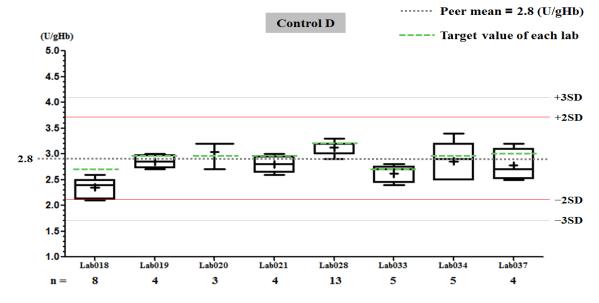
G6PD	Control N	Control D
	(Lot No.:AC1203N)	(Lot No.:AC1203D)
Labs	8	8
Received results number (n)	46	46
Median	12.0 (U/gHb)	2.8 (U/gHb)
Mean	11.9 (U/gHb)	2.8 (U/gHb)
SD	0.9	0.3
CV	7.5%	10.7%
Range of G6PD	$10.2 \sim 13.6 \; (U/gHb)$	$2.1 \sim 3.4 \; (U/gHb)$
Range of Hb	$2.3 \sim 2.6 \; (g/dL)$	$2.5 \sim 3.1 \text{ (g/dL)}$

^{*}The statistic results are calculated from all labs reported in this month

II. The distribution of G6PD reported for each lab in this survey









^{**} G6PD Method = AMP reagent kit, 37°C